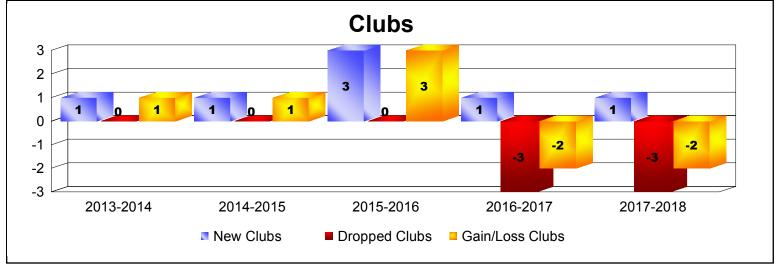
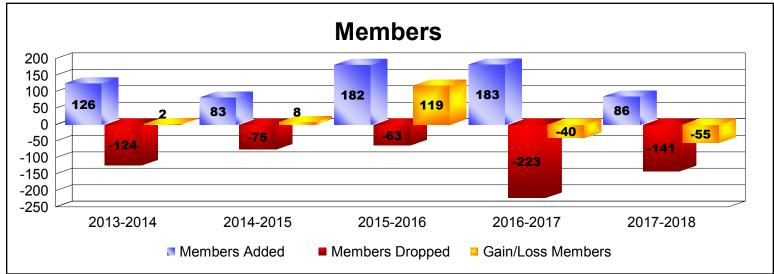
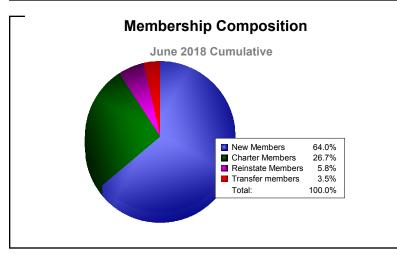
District D 5

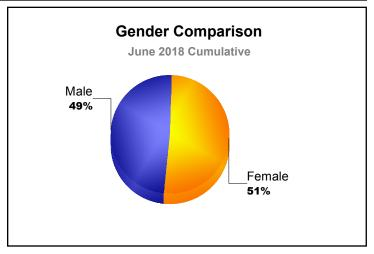
As of June 2018 Cumulative

Year	New Clubs	Dropped Clubs	Gain/ Loss Clubs	New Members	Charter Members	Reinstate Members	Transfer Members	Total Member Added	Total Members Dropped	Gain/ Loss Members
2013-2014	1	0	1	97	20	9	0	126	-124	2
2014-2015	1	0	1	57	23	3	0	83	-75	8
2015-2016	3	0	3	111	70	1	0	182	-63	119
2016-2017	1	-3	-2	113	57	11	2	183	-223	-40
2017-2018	1	-3	-2	55	23	5	3	86	-141	-55
Average	1	-1	0	87	39	6	1	132	-125	7









MBR0065 Page 1 of 1 8/27/2018 9:27:41AM